Indicate by

### SECURITIES AND EXCHANGE COMMISSION Washington, D.C. 20549

FORM 6-K
REPORT OF FOREIGN PRIVATE ISSUER PURSUANT TO RULE 13A-16 OR 15D-16 OF THE SECURITIES EXCHANGE ACT OF 1934
For the month of August, 2007 (Commission File No. 1-14862)
BRASKEM S.A. (Exact Name as Specified in its Charter)
<b>N/A</b> (Translation of registrant's name into English)
Rua Eteno, 1561, Polo Petroquimico de Camacari Camacari, Bahia - CEP 42810-000 Brazil (Address of principal executive offices)
Indicate by check mark whether the registrant files or will file annual reports under cover Form 20-F or Form 40-F.
Form 20-FX Form 40-F
Indicate by check mark if the registrant is submitting the Form 6-K in paper as permitted by Regulation S-T Rule 101(b)(1).
Indicate by check mark if the registrant is submitting the Form 6-K in paper as permitted by Regulation S-T Rule 101(b)(7).
by check mark whether the registrant by furnishing the information contained in this Form is also thereby furnishing the information to the Commission pursuant to Rule 12g3-2(b) under the Securities Exchange Act of 1934.
Yes NoX
If "Yes" is marked, indicate below the file number assigned to the registrant in connection with Rule 12g3-2(b): 82

Edgar Filing: BRASKEM SA - Form 6-K

### Investors Meeting 2Q07 Results

José Carlos Grubisich

Carlos Fadigas

### Forward-looking Statements

This presentation contains forward -looking statements. Such statements are not statements of historical facts, and reflect the beliefs and expectations of Braskem's management. The words anticipates, wishes, expects, estimates, intends, forecasts, plans, predicts, projects, targets and similar words are intended to identify these statements. Although Braskem believes that expectations and assumptions reflected in the forward -looking statements are reasonable based on information currently available to Braskem's management, Braskem cannot guarantee future results or events.

Forward -looking statements included in this presentation speak only as of the date they are made (June 30, 2007), and the Company does not undertake any obligation to update them in light of new information or future developments.

Braskem shall not be responsible for any transaction or investment decisions that are taken based on information included in this presentation.

2

# Agenda Highlights 2Q07 José Carlos Grubisich CEO Results 2Q07 Carlos Fadigas CFO Growth with Value Creation José Carlos Grubisich CEO

### 2Q07 Highlights

Significant strategic improvements

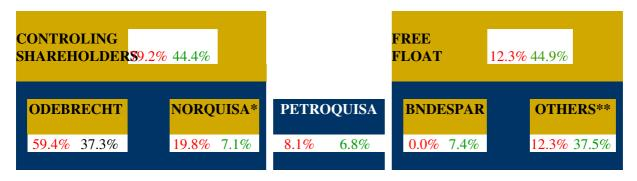
### Acquisition of Ipiranga s petrochemical assets

The acquisition of Ipiranga Petroquímica minorities was concluded CVM announces that a change of control public tender offer (OPA) for Copesul shares is not required

Notice of public tender offer to delist Copesul published on August 14, 2007

### Odebrecht capitalizes Braskem s debentures in the amount of R\$ 1.2 billion

BNDESPar exchanges Odebrecht debentures for Braskem s Class A Preferred Shares



Source: Braskem	Cupitai	Сиргия	
**Does not include shares held in treasury (3.7% of total)	Capital	Capital	4
*Odebrecht holds 100% of Norquisa	% Voting	% Total	1

# Braskem The largest petrochemical company in Latin America Gross Revenue Net Revenue EBITDA US\$ 11.0 bi US\$ 8.7 bi US\$ 1.7 bi Exports Assets US\$ 2.4 bi US\$ 10.3 bi Note As of 06/30/07 Pro forma basis: last twelve months. 5 Source: Braskem

Edgar Filing: BRASKEM SA - Form 6-K

### Consistent growth Strong acceleration with Ipiranga s acquisition... US\$ Net Revenue US\$ million EBITDA US\$ million Exports

### LEVERAGED BY PRODUCTION GROWTH, MARKET LEADERSHIP, SUCCESSFUL COMMERCIAL POLICY AND INDUSTRY CONSOLIDATION

\* 2Q07 LTM: Pro forma Consolidated Braskem. Other periods on real basis

6

Source: Braskem

### ...Combined with improved business quality focused on global competitiveness


Second best EBITDA margin posted by petrochemical companies worldwide

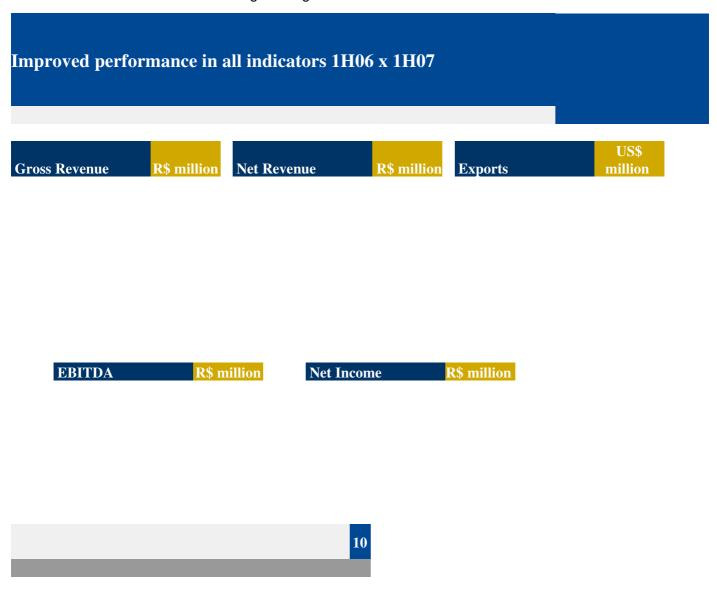
7

Source: Braskem Companies information for 2006. Braskem s EBITDA margin for 2006 is the same as the EBITDA margin for 2007 LTM

# Agenda Highlights 2Q07 José Carlos Grubisich CEO Results 2Q07 Carlos Fadigas CFO Growth with Value Creation José Carlos Grubisich CEO

Edgar Filing: BRASKEM SA - Form 6-K



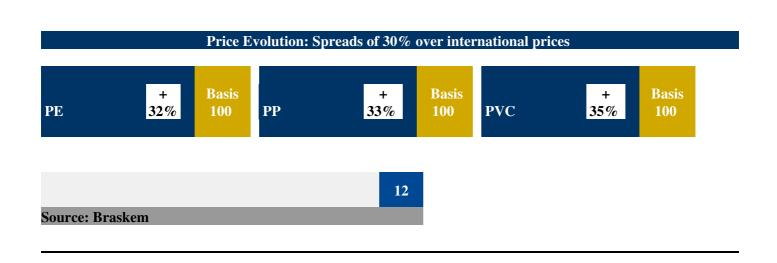


### EBITDA surpasses R\$ 900 million in 2Q07, posting 64% growth

### R\$ million

Source: Braskem





### EBITDA surpasses R\$ 900 million in 2Q07, posting 64% growth R\$ million 2Q07 Commercial Performance: Focus on profitability combined with commercial flexibility (1) Ethylene kt Total Thermoplastics kt

(1) Consolidates sales in Domestic market and exports.

Source: Braskem

## EBITDA surpasses R\$ 900 million in 2Q07, posting 64% growth R\$ million 14 Source: Braskem

## EBITDA surpasses R\$ 900 million in 2Q07, posting 64% growth R\$ million 11% increase in Naphtha ARA price impacts EBITDA in R\$ 391 million Naphtha ARA US\$/ton Naphtha in the COGS: 2Q06 x 2Q07

### EBITDA surpasses R\$ 900 million in 2Q07, posting 64% growth

### R\$ million

	16
Source: Braskem	

## EBITDA surpasses R\$ 900 million in 2Q07, posting 64% growth R\$ million 17 Source: Braskem

### **Debt Profile**

Amortization agenda compatible to cash generation and acquisition in process

AMORTIZATION AGENDA (R\$ million) 06/30/2007 **Gross Indebtedness by Index** 

R\$ million Gross Debt: 7,303

**Net Debt:** 5,214

Average 13 Maturity: yrs

18

Source: Braskem

### Financial Solidity

Leverage between 2 and 2 3 x after the completion of the acquisition

R\$ million	Braskem Financial Effort	Net Debt	EBITDA (LTM)	Net Debt / Ebitda (x)
12/31/2006		4,513	1,661	2.72
06/30/2007	770	5,214	3,5073	1.49
Acquisition of				
common shares out of controlling group - Ipiranga Group	256	5,470	3,503	1.56
Delisting of Copesul (1)	1,406	6,876	3,503	1.96
Deliver of petrochemical assets by Ultrapar	596	7,472	3,503	2.13

(1) Includes financial effort equivalent to 100% of the public tender offer (OPA)

Source: Braskem	19

### Net Income

Surpasses R\$ 400 million in 1H07

### Operating performance and improved financial result leverage net income

### R\$ million

<b>Main Economic Indicators</b>	2Q07 (A)	2Q06 (B)	Chg. % (A)/(B)	1H07 (C)	1H06 (D)	Chg. % (C)/(D)
Net Revenue	4,969	4,048	23%	9,393	8,022	17%
EBITDA	921	562	64%	1,774	1,290	37%
EBITDA Margin	18.5%	13.9%	+4.6 pp	18.9%	16.1%	+2.8 pp
Net Financial Result	(59)	(317)	-81%	(163)	(357)	-54%
Net Income	281	(55)	-	408	92	344%
Source: Braskem	_	_	20			

# Agenda Highlights 2Q07 José Carlos Grubisich CEO Results 2Q07 Carlos Fadigas CFO Growth with Value Creation José Carlos Grubisich CEO

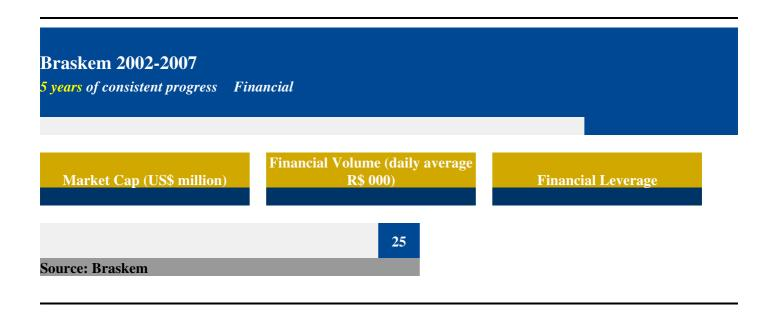
Edgar Filing: BRASKEM SA - Form 6-K

Braskem 2002-2007			
5 years of consistent growth			
	_		
	22		

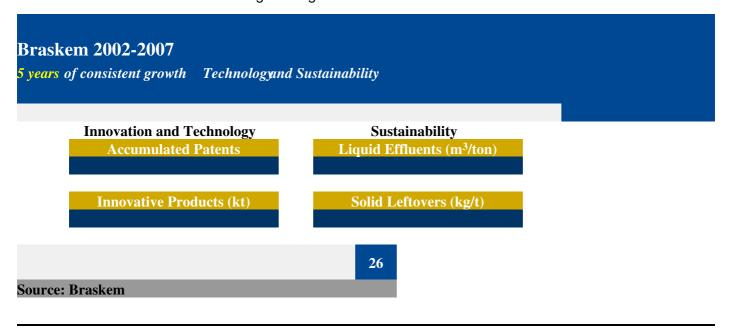
## Braskem 2002-2007 5 years of consistent progress - Productivity Production Capacity (thousand of tons) Net Revenue/Employee (thousand of US\$) Resins Production (thousand of tons) EBITDA/employee (thousand of US\$)

Edgar Filing: BRASKEM SA - Form 6-K

Braskem 2002-2007  5 years of consistent progress M	<b>I</b> arket	
PE Market Share	PP Market Share	PVC Market Share
	24	
Source: Braskem and Abiquim		



Edgar Filing: BRASKEM SA - Form 6-K



Edgar Filing: BRASKEM SA - Form 6-K

Braskem 2002-2007		
5 years of consistent growth		
	27	

### Integration of Braskem, Ipiranga and Copesul

Control of synergies capturing process

### Synergies > US\$ 500 million in NPV

Goals:	Mutual knowledge of the companies (practices and people); Identification of best practices;	Quantification and classification of opportunities: immediate, subject to approval and post integration / incorporation/	Efficient capture of possible gains;  Adequate communication with the Boards and the market;
	Visits;	Identify opportunities;	Define terms, responsible parties

**Activities:** 

Work meetings; Information exchange. Identify opportunities; Quantify impacts; Define feasibility;

Prioritize and communicate.

28

Define terms, responsible parties and final products per stage and action, with defined goals and supervision.

Source: Braskem

### Ipiranga s Acquisition

Detailed Opportunities and Synergies

### **Industrial**

Revenue increase with the reutilization of Copesul s aromatic chains in UNIB- Camaçari

Unification of production and maintenance practices

Production of homopolymer PP by Ipiranga

### Commercial

**Client portfolio integration** 

Ipiranga s export agreements optimization

### HSE

Joint management of solid residues

Unification of best effluents safety and management

### Logistics

Joint management of raw materials

Optimization of distribution logistics in the local market

Reduction of international freight contracts and modals optimization

Rationalization of spare parts nventories

29


Source: Braskem

### **Ethylene-Ethanol Project** A pioneer achievement globally SUGARCANE **Association with Certified by Beta** Brazilian and **Analytics USA** 100% renewable raw multinational material Main laboratory in the world companies specialized in carbon analysis Food, automotive and cosmetic industries **30** Source: Braskem

### Edgar Filing: BRASKEM SA - Form 6-K

Production capacity increase Projects implementation		
	31	

Edgar Filing: BRASKEM SA - Form 6-K



## Become Latin American leader in thermoplastic resins Be positioned amongst the 10 largest petrochemical companies in market value globally

Edgar Filing: BRASKEM SA - Form 6-K

### Investors Meeting 2Q07 Results

José Carlos Grubisich

Carlos Fadigas

### **SIGNATURES**

Pursuant to the requirements of the Securities Exchange Act of 1934, the registrant has duly caused this report to be signed on its behalf by the undersigned, thereunto duly authorized.

Date: August 14, 2007

### BRASKEM S.A.

By: /s/ Carlos José Fadigas de Souza Filho

Name: Carlos José Fadigas de Souza Filho

Title: Chief Financial Officer

### FORWARD-LOOKING STATEMENTS

This press release may contain forward-looking statements. These statements are statements that are not historical facts, and are based on management's current view and estimates offuture economic circumstances, industry conditions, company performance and financial results. The words "anticipates", "believes", "estimates", "expects", "plans" and similar expressions, as they relate to the company, are intended to identify forward-looking statements. Statements regarding the declaration or payment of dividends, the implementation of principal operating and financing strategies and capital expenditure plans, the direction of future operations and the factors or trends affecting financial condition, liquidity or results of operations are examples of forward-looking statements. Such statements reflect the current views of management and are subject to a number of risks and uncertainties. There is no guarantee that the expected events, trends or results will a ctually occur. The statements are based on many assumptions and factors, including general economic and market conditions, industry conditions, and operating factors. Any changes in such assumptions or factors could cause actual results to differ materially from current expectations.